

VEIL

Features

- · Vitreous china
- · Elongated bowl
- · Non-Back-to-Wall
- · Includes polished chrome trip lever
- Wash down fushing system
- Dual fush 3/4.5 liter per fush
- 305 mm rough-in for S-trap
- 680 x 380 x 752 mm

Codes/Standards Applicable

Specified model meets or exceeds the following:

- TIS 792
- ASME A112.19.2/CSA B45.1
- MS 1522
- SS574

TWO-PIECE TOILET K-31190K-HC



Technical Information

Fixture:	
Configuration	two-piece, elongated
Water per flush	3/4.5 liter
Passageway	51 mm
Water area	127 x 102 mm
Water depth from rim	225 mm
Seat post hole centers	140 mm

Included Components:	
Bowl	K-31189K
Tank	K-23625K
Tank cove	1369030
S-trap connector	1084337-A

Installation Notes

Install this product according to the installation guide.

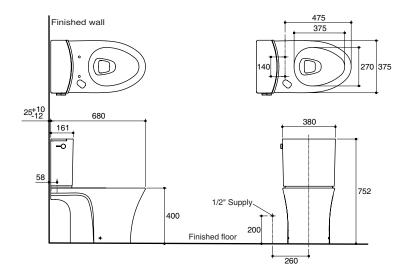
Model	Description	Color/Finished
K-31190K-HC	Veil two-piece toilet, S-trap	0: White

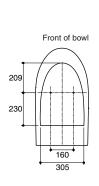
Required Acc	essories	Color/Finished
1065832	Water supply hose, stainless	CP: Polished Chrome
1265885-SP	Shut off valve	CP: Polished Chrome

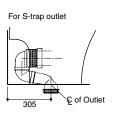
Dimensions are approximate.

Specified Model

Unit: mm







Note: The recommended dimension for installation can be adjusted according to user preferences and layout Kohler Co. reserves the right to make changes in product characteristics, packaging, or availability at anytime without notice

Product Diagram